Network Security IN2101

Prof. Dr.-Ing. Georg Carle Dr. Heiko Niedermayer Dr. Miguel Pardal Dipl.-Ing. Univ. Quirin Scheitle

Chair for Network Architectures and Services Department of Computer Science Technische Universität München <u>http://www.net.in.tum.de</u>





- Network Middleboxes
- □ Firewalls
 - Topologies
- Intrusion Detection Systems
 - Detection methods
 - Data sources
 - Reaction





Network Middleboxes



ТШ

Definition:

- "any intermediary box performing functions apart from normal, standard functions of an IP router on the data path between a source host and destination host"
- Transforms, inspects, filters, or otherwise manipulates traffic for purposes other than packet forwarding





□ RFC 3234 defines classification facets:

- Protocol layer
- Explicit vs implicit
- Single-hop vs multi-hop
- In-line vs call-out
- Functional vs optimizing
- Routing vs Processing
- Soft-state vs Hard-state
- Failover vs Restart





- □ Firewalls (FW)
 - Filter traffic based on a set of pre-defined security rules defined by a network administrator
- □ Intrusion Detection Systems (IDS)
 - Monitor traffic and collect data for (offline) analysis for security anomalies
 - Capable of more complex inspection than Firewalls
- Network Address Translators (NAT)
 - Replace the source and/or destination IP addresses of packets that traverse them
 - Allow multiple (private) hosts to share a single (public) IP address
- □ Load Balancers (LB)
 - Provide one point of entry to a service, but forward traffic flows to one or more hosts that actually provide the service





- □ Firewalls (FW)
 - Combined with Network Address Translators (NAT)
- □ Intrusion Detection Systems (IDS)





Firewalls





□ Term comes from *Building Construction*

 Wall that keeps a fire from spreading from one part of the building to another

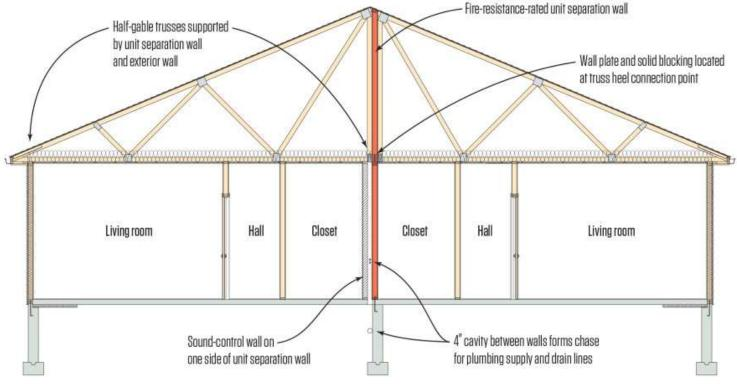


Image credits: sbcmag.info





□ Better compared to a *moat* of a medieval castle

- Prevents attackers from getting close to other defenses
- Restricts people to enter at one carefully controlled point
- Restricts people to leave at one carefully controlled point







- Connect protected networks to the Internet
 - Each machine accessible from the Internet is a potential source of vulnerabilities
- □ Enforce access control policies
 - In a simple, scalable way
- Provide control to services
 - Authentication
 - Authorization
- Firewall allows the enforcement and implementation of security policies in a centralized manner





- 1. Firewall can intercept all the data flows
- 2. Firewall can control the data flows passing through it
- 3. Firewall is immune to penetration attacks





Supervise all communication

Extend reach of protected network

- Tunnel for Virtual Private Network (VPN)
 - e.g. PPTP, IPsec tunneling

□ Conceal internal structure of protected network

- Network Address Translation (NAT)
 - Source NAT *Masquerading*
 - Hide the source address in outgoing packets and replace with the gateway address
 - Destination NAT *Port Forwarding*
 - Allow packets addressed to the gateway to be redirected to an internal server



ТШ

Description Packet Filter

 Reject non authorized interactions according to the content of the IP datagrams

Application-Level Gateway

- Controls the iterations at the application layer
- Provides caching for frequently requested data
- Typically there is a specific **proxy** for each protocol

Circuit Gateways

- Similar to Application Gateways
 - But with non-transparent interposition
- Applications are aware of the gateway and can contact it to request passage
- Usually implies changes to the clients applications
 - ex. SOCKS proxies



ПΠ

Packet Filters

- Faster
- Harder to configure
- Unable to protect against "misbehaved" protocols
 - ex.: ftp, portmapper
- Current/previous state is not always considered
- Application-level gateways
 - Slower
 - Easier to configure
 - Individually for each protocol/application
 - Allow authentication mechanisms
 - Allow more fine-grained control
 - ex.: deny "put" in FTP, deny "delete" in HTTP
 - Less adaptable to new protocols







□ Manage packet filtering and NAT rules

- Available on all Linux distributions
- □ Tables -> Chains -> Rules
- □ Built-in tables:

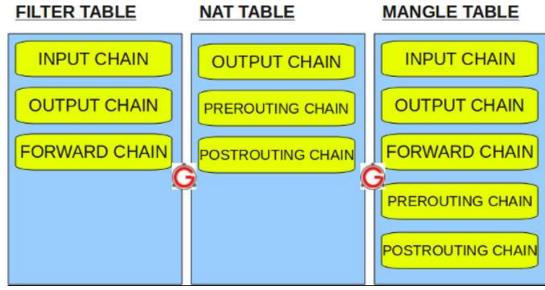
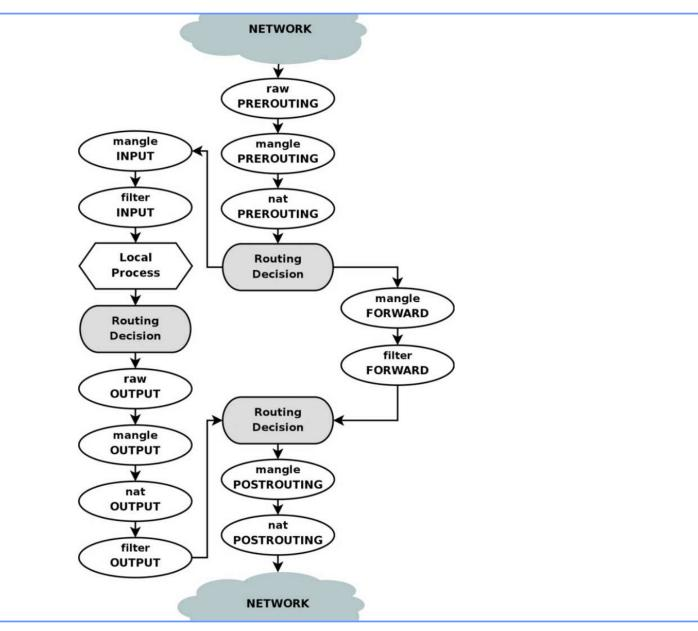


Image credits: Ramesh Natarajan



Overview of packet flow on iptables chains



ПП





- Chains define lists of rules
- □ Rules contain **criteria** and **target**
 - If criteria is matched, executes target
 - If the criteria is not matched, moves on to the next rule
- □ Target values:
 - ACCEPT Firewall will accept the packet
 - DROP Firewall will drop the packet
 - REJECT Firewall will send back a reject packet

• ...





\$ iptables -t filter -L

Chain INPUT (policy DROP) target prot opt source ACCEPT tcp -- anywhere tcp dpt:ssh state NEW,ESTABLISHED

destination anywhere

Chain **FORWARD** (policy **DROP**) target prot opt source

destination

Chain OUTPUT (policy DROP) target prot opt source ACCEPT tcp -- anywhere tcp spt:ssh state ESTABLISHED

destination anywhere

\$ man iptables # for more information



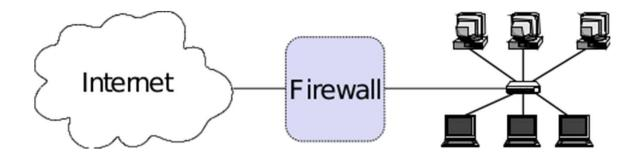






□ Controlled access at the network level

- Install the Firewall where
 a less trusted network is connected to a protected subnetwork
 - Typically, firewall is placed between the Internet and a local network





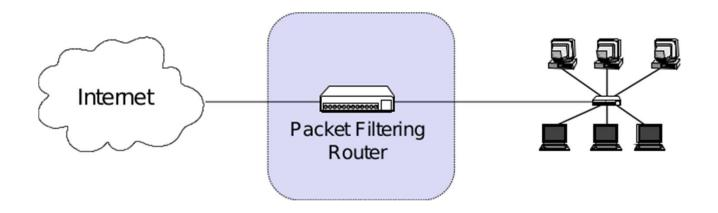


- □ Simple packet filter
- Dual-homed host
- Screened hosts
- Screened subnet





□ A packet filtering router with two interfaces





ТШ

Definition:

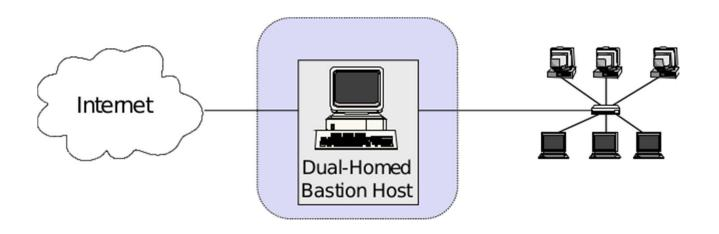
- "A bastion host is a host that is more exposed to the hosts of an external network than the other hosts of the network it protects."
- □ A bastion host may serve for different purposes:
 - Packet filtering
 - Providing proxy services
 - Usually a combination of both





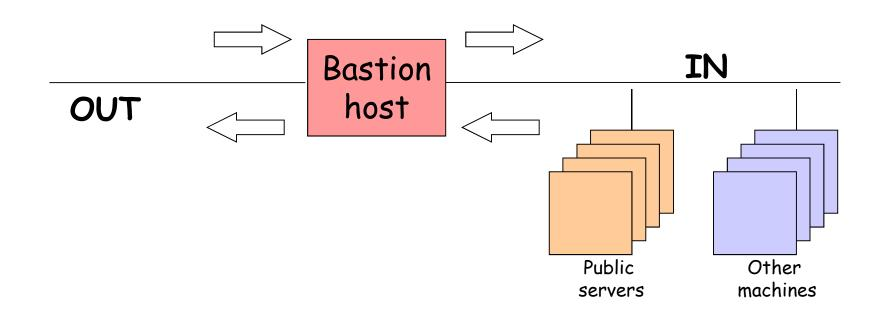
Dual-Homed: Host is part of two networks (has two NICs)

Bastion Host is Firewall + Application Proxy













- Dual-homed
 - Single box (Bastion Host)
- Advantages
 - Single machine: simplicity and resource economy
- Problems
 - Public servers are within the protected network
 - If they are compromised, they can attack other hosts directly
 - Bastion Host is bottleneck: all the processing load is on the firewall in a single machine
 - Compromising the Bastion Host deactivates the firewall
 - Worst-case scenario



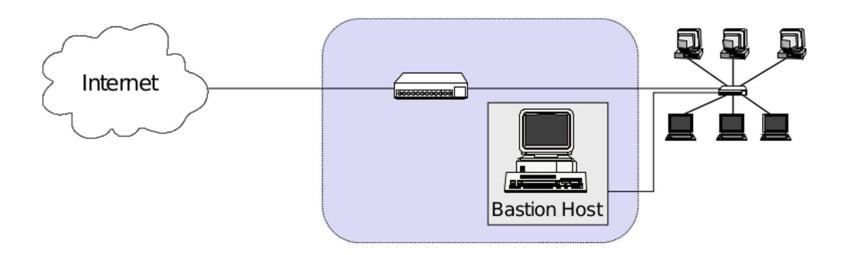


- □ Prepare for the bastion host to be compromised
- □ Connect in such a way that it cannot sniff internal traffic
- Extensive and tamper-resistant logging
- □ Reliable hardware configuration and physically secure location
- □ Disable ssh password login (only public key login)
- Disable user accounts
- Monitor the machine closely
 - Reboots, usage / load patterns, etc.
- Perform regular backups



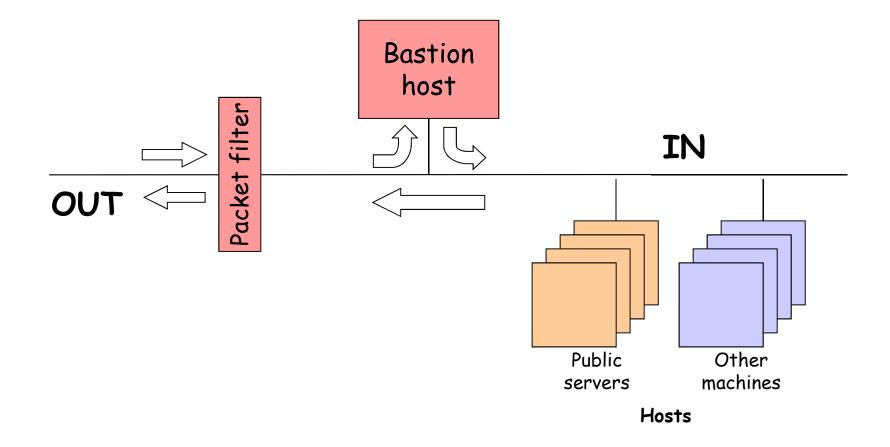


- Packet filter protects network and Bastion Host
- □ Bastion Host is Proxy (may be accessible from the Internet)
 - Compromised Bastion Host compromises the internal network











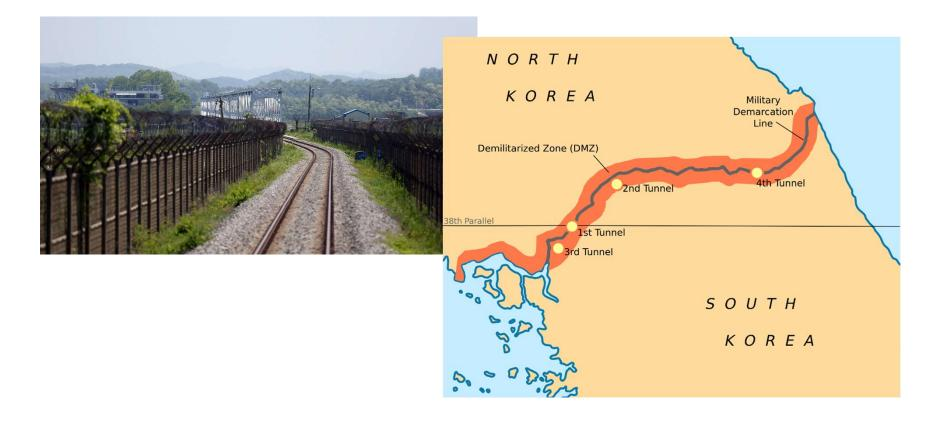


Screened hosts

- Packet filter for external access
- Bastion host is gateway to the inner network
 - Has more fine grained control over the data flow
 - Forwards authorized flows to internal nodes
- □ Advantages
 - Balances the workload between the router and the gateway
- Disadvantages
 - Public services are still in the protected network



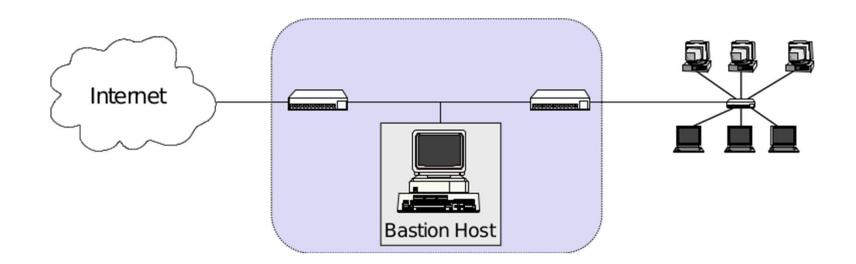
- □ Network Security use:
 - Not part of the protected perimeter
 - Not part of the outside because it is controlled
- □ Real world example:





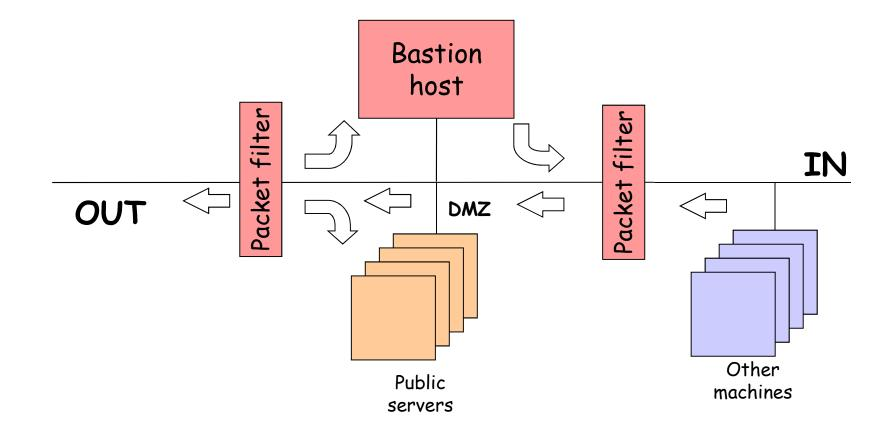


- Demilitarized Zone (DMZ): perimeter network
- Hosts Bastion Host (Proxy) and publicly accessible servers
- Second packet filter in case they are compromised
 - Protection for the internal network
- Requires two firewalls













Screened subnet

- One packet filter for controlling external access
- One packet filter for controlling internal access
- One Bastion Host and a DMZ between the two routers
 - The public services are placed in the DMZ
- All the data flows allowed by the external router is sent to the gateway or to the public services in the DMZ
- The gateway performs a more fine grained control over the data flow allowed by the router for the protected network
- Advantages
 - Workload balancing
 - Marginal risks regarding the public services
- Disadvantages
 - Low control over the activities going on in the DMZ machines





Intrusion Detection Systems



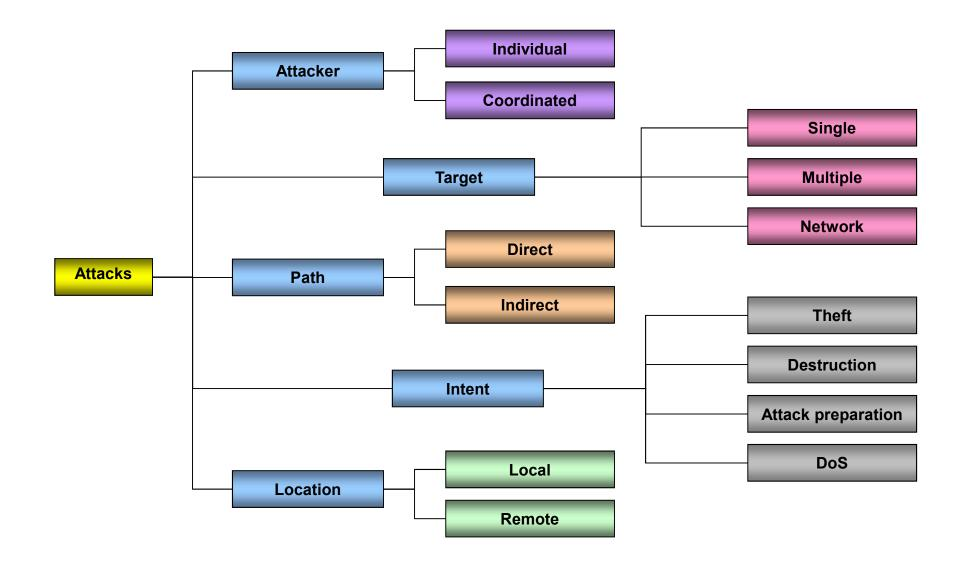


□ All systems have vulnerabilities

- Known or unknown
- Can be used to carry out attacks
- □ Attacks can be detected by:
 - Being aware of / seeking unusual or suspicious actions
 - Searching for unusual or suspicious alterations in the information stored in the system
- □ What do we want to detect?
 - Intrusion preambles (probes)
 - Intrusion accesses from the outside
 - Abusive behaviors from the inside









ПΠ

□ Intrusion

 Any set of actions with the intent of compromising the Confidentiality, Integrity, or Availability (CIA) of a resource

Intrusion Detection System (IDS)

 Software that has the function to detect, identify, and respond to unauthorized or abnormal activities in the targeted system



ТШ

Deception systems

- Vulnerable system created with the goal of focusing the attackers attention to an apparently weaker system:
- Ability to gather forensic information
- Deflect the attack form the real system
- Detect and learn about new attacks
- Problem: can be used as an attack origin







Detection method	Misuse detection	
	Anomaly detection	
Data source	Network-based	Hybrid
	Host-based	
Detection delay	Real-time	
	A posteriori	
Reaction	Passive	
	Active	
Analysis	Individual	
	Cooperative	









- □ Knowledge-driven
- System activity analysis in search of known attack patterns (attack signatures)
- □ Advantages:
 - Very efficient detection
 - Reduced amount of false positives
- Disadvantages:
 - Only detects known attacks
 - May generate a large amount of false negatives





- □ Behavior-driven
- Uses statistical heuristics (threshold values) or
 Machine Learning and other Artificial Intelligence techniques
- □ Advantages:
 - Able to detect new attacks
 - Can be used to collect data to define new attack signatures
- Disadvantages:
 - Typically needs a large amount of training data sets to learn attacks
 - Extremely difficult to define adequate threshold values
 - Large amount of false positives







ПΠ

□ Network-Based IDS

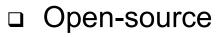
- Capture and performs traffic analysis on the network (packets)
- □ Advantages:
 - Small amount of sensors are able to monitor a large network
 - Little to no impact in the network performance
 - Can become invisible to attackers
- Disadvantages:
 - Hard to process large amounts of data flowing through the network
 - Difficult to install in networks that are not shared
 - Cannot analyze *ciphered* data
 - Cannot assess with certainty if an attack was successful
 - Difficult to be aware of the connection state





- Unauthorized access to the internal network
- □ Base/bridge to other attacks
- □ Theft of information in the network
- Password stealing
 - E.g. brute-force attempts
- Abuse of bandwidth resources
- Denial of Services (DoS)
 - Improperly formatted packets
 - Abnormally high data/packet flow
 - Distributed DoS





- □ SNORT can be used as a:
 - Packet sniffer
 - Live analysis
 - Packet logger
 - A posteriori analysis
- Stable
- □ Flexible
 - Allows custom rules
 - There is an active community keeping attack signatures up-to-date



https://www.snort.org/



ТШ

Host-Based IDS

- □ Works over information collected from individual systems
- □ Advantages:
 - Able to observe/detect attacks that cannot be perceived by the NIDS
 - Able to function in environments with *ciphered* data
 - Not affected by commuted networks (virtual channels)
- Disadvantages:
 - Hard to manage
 - Can be attacked and deactivated
 - Unable to detect scans
 - Degrades the performance of the systems





- □ Abuse of privileges
 - Employees, Administrators
 - Sub-contracted staff
- □ User accounts usurpation:
 - Old employees
 - Created by misbehaving administrators
- Inadvertently assigned privileges
- Access and modification of critical information
 - Browsing critical information
- Information leakage
- Modification of configuration files
- Modification of Web site



- □ Open-source
- OSSEC has:
 - Correlation and analysis engine
 - Log analysis
 - File integrity checking
 - Centralized policy enforcement
 - Rootkit detection
 - Alerting
 - Active response
 - E.g. black list IP addresses
 - Optional web-based graphical monitoring interface
- Runs on most operating systems
 - Linux, OpenBSD, FreeBSD, MacOS, Solaris and Windows



https://ossec.github.io/









□ "Real"-time

- Intercepts data and control flows
- Interferes with performance
- □ A posteriori
 - Log analysis
 - Can be more easily parallelized



Reaction



ПΠ

□ Passive

- Only detect and report the detection results:
 - Alarms and notifications
 - SNMP Traps
 - Logging and report creation

□ Active

- Provides response mechanisms to the attacks:
 - Close connections: TCP RST
 - Perform system/operational modifications
 - Reconfiguration of routers/firewalls, etc.
- Counterstrike
 - Careful... you can start a Cyberwar
 - Best left for military



Analysis





Individual

- IDS works on its own
 - Configuration
 - Receives periodic updates

□ Cooperative

- IDS collaborates with other IDS
 - Threat sharing communities
 - "Social" IDS
 - Receives updates, but also uploads information





Detection method	Misuse detection	
	Anomaly detection	
Data source	Network-based	Hybrid
	Host-based	
Detection delay	Real-time	
	A posteriori	
Reaction	Passive	
	Active	
Analysis	Individual	
	Cooperative	





Network Middleboxes

- Firewalls
 - Different topologies
 - Performance/Security trade-offs
- Intrusion Detection Systems
 - Detection methods
 - Attacks signatures vs anomalies
 - Data sources
 - Host IDS, Network IDS, combined
- Both FW and IDS are important security mechanisms that can enforce security policies